





Table of Contents

Sending Listings via Text	• • •
Contacts Search Filters	

Sending Listings via Text

Why Are We Updating This?

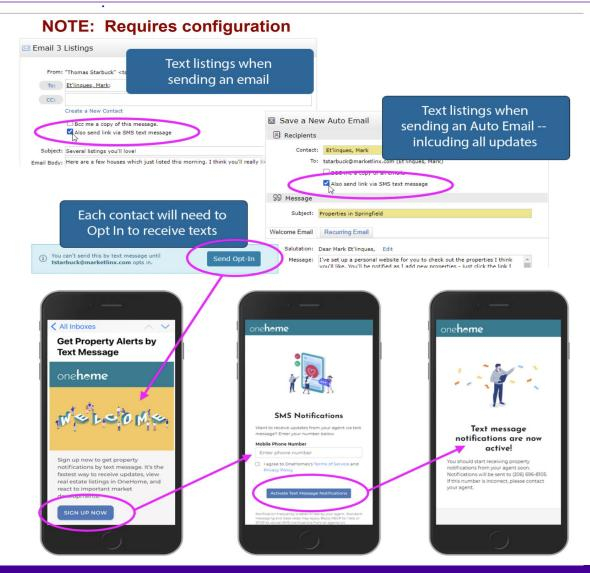
Agents who use OneHome can now send listings to their clients via text message—both directly and using Auto Email searches. When an agent tries to text listings to a contact for the first time, they are prompted to send an optin request. The contact must accept the request and confirm their mobile phone number before the agent can text listings to them. The contact's profile will show when they have opted in.

Sending Listings via Text (Continued)

The agent workflow has been significantly improved as follows:

- When sending an email or auto email with the "also send via text" option selected, the email
 message will always be sent. Recipients who have opted in to receive text messages will receive
 both text and email notifications, while other recipients will receive email only.
- When a contact opts in to receive text messages, their most recent text message will be sent to them immediately (if one exists).
- When texting a contact with multiple email addresses (E. G., a married couple with separate addresses), the agent can start sending them text messages once any recipient opts in period of course, text messages will only be sent to the phone numbers of recipients who opted in.

Sending Listings via Text (Continued)



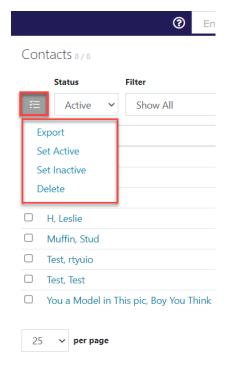
Contacts Search Filters

Why Did We Update This?

Enhancing user experience by highlighting the contacts search filters (active/inactive, category). They are now on the fly filters (on the left-hand slide out/navigation).

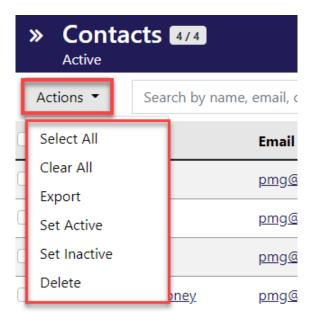
Contacts Search Filters (Continued)

PREVIOUS



Bulk Actions

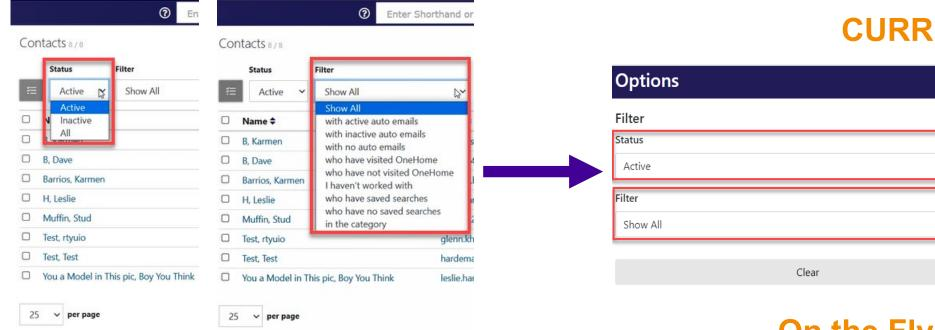
CURRENT



Actions

Contacts Search Filters (Continued)

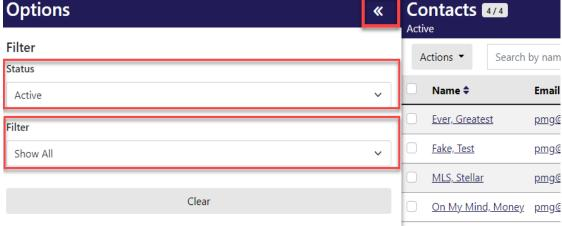
PREVIOUS



Status

Filters

CURRENT



On the Fly Filters



For Support:

EMAIL

support@StellarMLS.com

CALL

800-686-7451